

PIEZOELECTRIC MINI HORNS

MH-25 SERIES



Models: MH-25R & MH-S25WA

Features

- · High sound output for enhanced audibility (over 89dBA at 10 feet) @ 24VDC
- "Silence" push button and red LED to indicate active signal circuit" on MH-S25 versions
- 24 VDC models with wide listed voltage range filtered DC (Non Silenceable only)
- Polarized inputs for compatibility with standardreverse polarity supervision of circuit wiring by analarm panel
- Mounts into standard single gang box
- Flush or surface mounting options
- · Compatible with sensitive detection and communication circuits
- · Available in red or off-white finish

Description

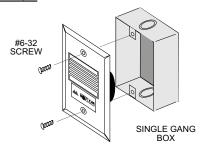
Mircom's MH-25 Series mini horns are compact electronic alarm appliances that are ideal for alarm signalling in individual rooms, apartments, hotels and offices where attractive appearance and dependable performance are prime concerns. When activated, the MH-25 Series minihorns produce a high sound output of over 89 dBA at 10 feet with a minimum current draw of 45 milliamps at 24 VDC (unfiltered) on the non silenceable models. Designed as alert or alarm signal appliances for use with any conventional Fire Alarm Control panel, the MH-Series mini horns are available in a standard version (MH-25) and a Silenceable version (MH-S25).

The MH-S25 versions are silenceable mini horns equipped with a "Silence" push button and a red LED to indicate "active signal circuit" when lit. The push button allows the user to silence the mini-horn for a maximum of 10 minutes upon which the mini-horn will sound again until the signal circuit is inactive or the mini horn is silenced again or the fire alarm panel is reset. Upon the fire alarm being reset, it takes approximately 25 seconds for the MH-S25 Mini-Horns to reset.

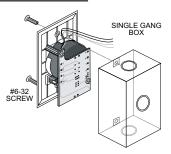
All MH-25 Series mini horns are designed for easy installation with convenient mounting to standard single gang boxes and in-out wire leads for fast connection. The front face plates are ruggedly constructed of high impact thermoplastic and are available in fire alarm red or off-white to blend with any room decor.

Installation Instructions

MH-25 Mini-Horn



MH-S25 Silenceable Mini-Horn



Note: The MH-25 Series mini-horns are compatible with the CSIS-202 and CNSIS-204 Conventional Signal Isolator Modules. Please refer to Cat. Sheet #5223 and #5224.









MH-25W)

(MH-25R/ MH-25W)

MH-25W)

Specifications

MH-25R / MH-25W

Rated Voltage	16-33VDC Regulated 24Vdc/fwr			
Rated Current	45 mA			
Overall Sound Pressure Level (dBA, anechoic)	TONE	@16 V	@33 V	
	Contiuous	81	87	
	Temporal (via (FACP)	82	89	
Directional Characteristic (represents both	ANGLE	OSPL (dBA)		
horizontal and vertical axes)	0° (on axis) -90° & 90°	0 (tr -3g)		

Sound Level in the indoor installation may vary depending upon the space surroundings

Devices are intented for dwelling use ONLY

Mircom does not recommend any changes to the factory applied finish

Operating temperature: -20°C ~ +60°C (-4°F ~ +140°F)

Plate: A.B.S Color Selection: Red/White Weight: 2.2 oz (63g) Two #6-32 screws provided









7135-1477:118

MH-S25R / MH-S25W

Rated Voltage	16-33VDC Regulated 24Vdc/fwr			
Rated Current	62 mA			
Overall Sound Pressure Level (dBA, anechoic)	TONE	@16 V	@33 V	
	Contiuous	78	82	
	Temporal (via (FACP)	83	86	
Directional Characteristic (represents both	ANGLE	OSPL (dBA)		
horizontal and vertical axes)	0° (on axis) -90° & 90°	0 (r -3ef)		

Sound Level in the indoor installation may vary depending upon the space surroundings

Devices are intented for dwelling use ONLY

Mircom does not recommend any changes to the factory applied finish

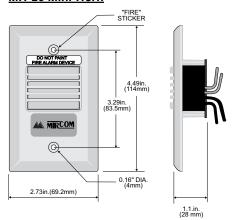
Operating temperature: $-20^{\circ}\text{C} \sim +60^{\circ}\text{C} (-4^{\circ}\text{F} \sim +140^{\circ}\text{F})$

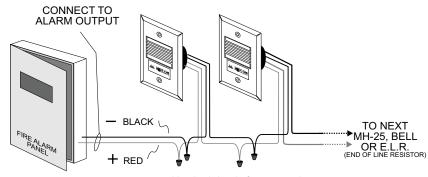
Current: 15.5mA STBY



Typical Wiring diagrams

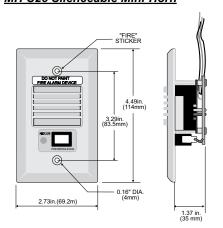
MH-25 Mini-Horn

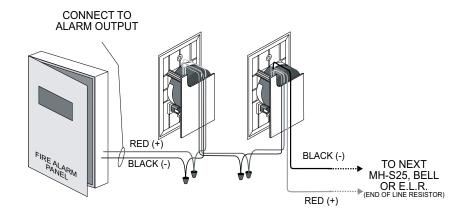




Use both leads for connection. Break wire run to provide electrical supervision.

MH-S25 Silenceable Mini-Horn







Ordering Information

Model	Description	Color	Approval Listings
MH-25R	Mini-Piezo	Red	UL, ULC, CSFM, MEA
MH-25W	Mini-Piezo	White	UL, ULC, CSFM, MEA
MH-S25RA Silenceable Mini-Piezo		Red	ULC
MH-S25WA	Silenceable Mini-Piezo	White	ULC



Canada

25 Interchange Way Vaughan, Ontario L4K 5W3 Telephone: (905) 660-4655 Fax: (905) 660-4113 U.S.A.

4575 Witmer Industrial Estates Niagara Falls, NY 14305 Toll Free: (888) 660-4655 Fax Toll Free: (888) 660-4113



THIS INFORMATION IS FOR MARKETING PURPOSES ONLY AND NOT INTENDED TO DESCRIBE THE PRODUCTS TECHNICALLY.

For complete and accurate technical information relating to performance, installation, testing and certification, refer to technical literature. This document contains intellectual property of Mircom. The information is subject to change by Mircom without notice. Mircom does not represent or warrant correctness or completeness.

www.mircom.com CAT. 5208