

# **MOTORIZED STEEL BELLS**

# BL-6B/BL-10B



## **Description**

Mircom's BL-6B and BL-10B Motorized Steel Bells are designed for today's fire alarm applications. The durable steel construction provides loud resonant tones necessary for fire alarm installations.

The BL-6B and BL-10B bells use a varistor suppression element to prevent RFI and EMF noise problems to modern fire alarm control panels.

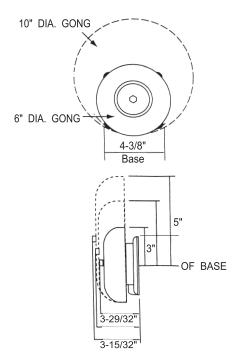
The motor used on the BL-6B and BL-10B bells operate at a very low current (20 mA) to maximize the number of bells per circuit. Both models are equipped with a pigtail connection for wiring.

Both the BL-6B and BL-10B mount on a standard 4" square electrical box for indoor use or on a BB-206WP weatherproof backbox for outdoor applications. Mounting on a 4" octagon outlet box requires the MP-101 Universal Mounting Plate.

#### **Features**

- Low current draw (20 mA)
- 6 and 10 inch diameter steel shells for long term reliability
- RFI and EMF suppression prevents noise problems to the fire alarm control panel
- Polarized for DC supervision
- Pigtail connection
- Standard 4 inch square electrical box mounting
- Weatherproof backbox available for outdoor applications
- Red finish

### **Dimensions**



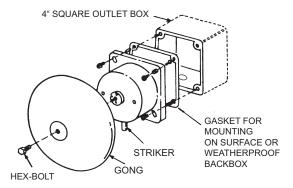


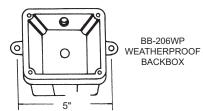




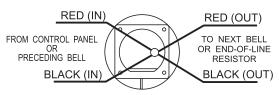
CATALOG NUMBER

### **Installation Instructions**

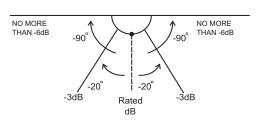




### **WIRING (REAR VIEW)** D.C. BELLS (OBSERVE POLARITY)



#### **HORIZONTAL AXIS**



### **Installation Instructions:**

- 1. Remove the bell.
- Wire the bell in the circuit.
- Mount ball mechanism on 4" square standard outlet box with 3. the striker facing down.
- Replace the bell.
- The bell must be mounted a minimum of 8 ft. above the floor, or as close to the ceiling as possible.
- Polarized bell provides red(+) and black(-) lead wires. When you install the bell, polarity must be observed.

#### Caution:

When electrical supervision is required, use in and out leads as shown.

### Notes:

- 1. Observe polarity.
- Red wires positive (+).
- Black wires negative (-).
- For installation in Canada, installation must comply to Canadian Electrical Code, Part 1, ULC-S524-01, the standard for the installation of fire alarm system, and only subject to final acceptance of local AHJ.
- For indoor use: Motor fire bell only.
- For outdoor use: Motor fire alarm bell attached to waterproof box only.
- Mounting to a 4" octagon box requires MP-101 mounting plate.

### **Specifications**

Model	Description	Voltage	Rated Current	Sound Level at 10 ft. dB
BL-6B	6" Motorized Steel Bell	24 VDC	20 mA	86
BL-10B	10" Motorized Steel Bell	24 VDC	20 mA	90

# **Ordering Informtion**

Model	Description	
BL-6B	6" Motorized Steel Bell	
BL-10B	10" Motorized Steel Bell	
Accessories		
BB-206WP	Weatherproof Backbox	
MP-101	Universal Mounting Plate	
M-1995	Yard Hood	
SG-210	Grill for 10" Bell Backbox	

25 Interchange Way Vaughan, Ontario L4K 5W3 Telephone: (905) 660-4655 Fax: (905) 660-4113

4575 Witmer Industrial Estates Niagara Falls, NY 14305 Toll Free: (888) 660-4655 Fax Toll Free: (888) 660-4113

NOT TO BE USED FOR INSTALLATION PURPOSES.				
	Distributed by:			
tmer Industrial Estates Falls, NY 14305 e: (888) 660-4655 Free: (888) 660-4113				

